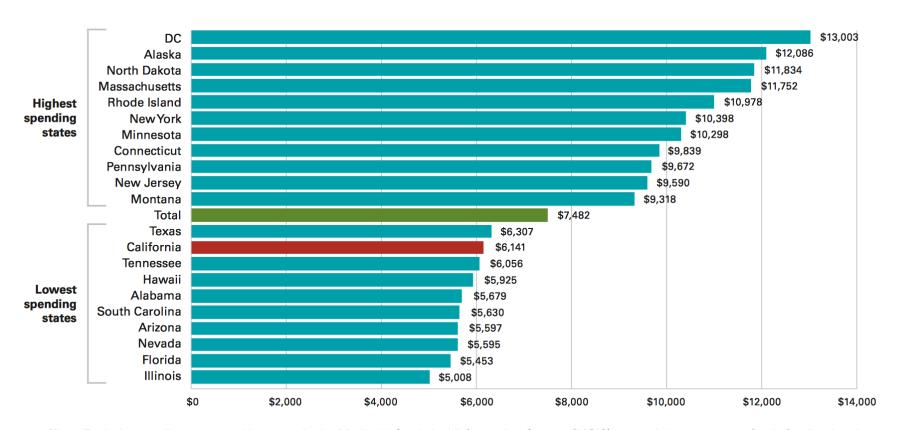


Dedicated to advancing meaningful, measurable improvements in the way the health care delivery system provides care to the people of California, particularly those with low incomes and those whose needs are not well served by the status quo.

Medicaid Spending Per Enrollee

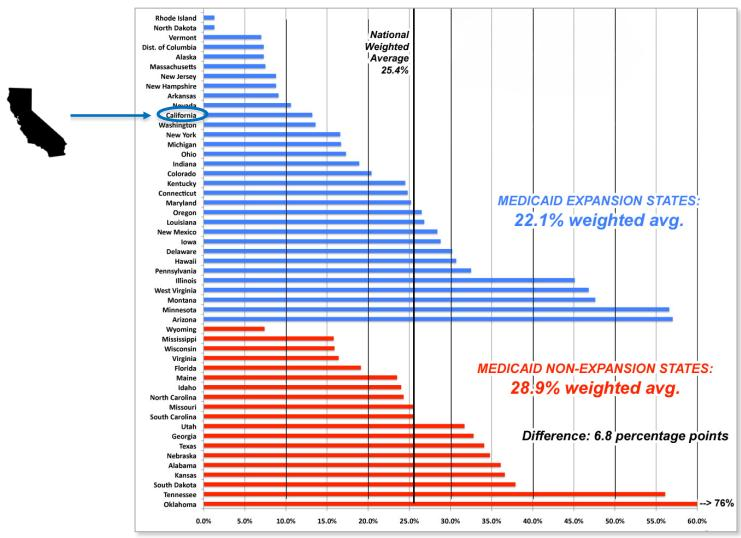
(Full Benefit, FY2012)



Note: Excludes enrollees reported by states in the Medicaid Statistical Information System (MSIS) as receiving coverage of only family planning services, assistance with Medicare premiums and cost sharing, or emergency services.

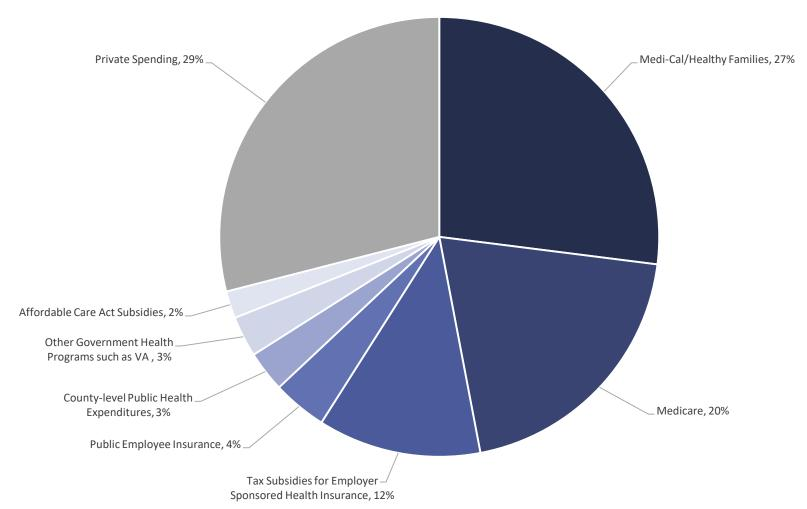
Medicaid Benefit Spending Per Full-Year Equivalent (FYE) Enrollee by State and Eligibility Group, FY2012, MACPAC, December 2015.

Weighted Average Rate Increases, 2017 ACA-Compliant Individual Market Health Care Policies



Source: Charles Gaba, acasignups.org

In California, public funds paid for 71% (\$260.9 billion) of \$367.5 billion spent on health care in 2016.



Source: UCLA Center for Health Policy Research.

Medicaid Waivers Can Work

Highlights of current CA waiver (Medi-Cal 2020):

- Public Hospital Redesign and Incentives in Medi-Cal (PRIME)
- Global Payment Program
- Drug Medi-Cal
- Whole Person Care

